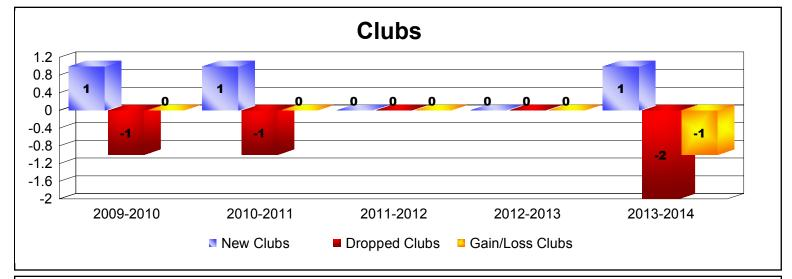
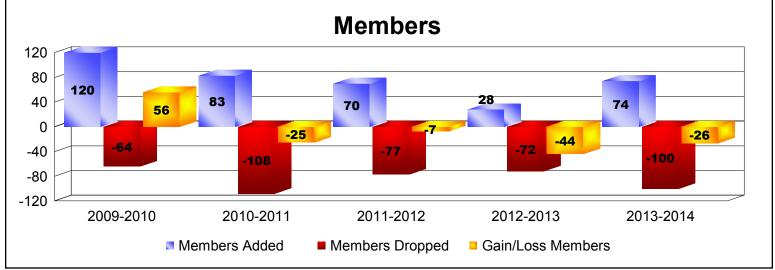
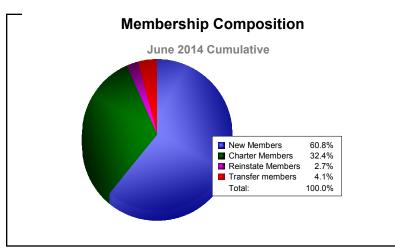
District 410 D

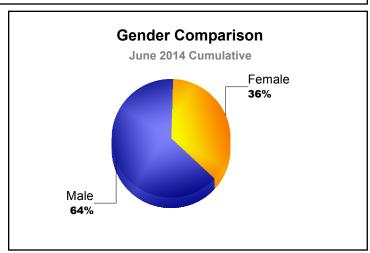
As of June 2014 Cumulative

Year	New Clubs	Dropped Clubs	Gain/ Loss Clubs	New Members	Charter Members	Reinstate Members	Transfer Members	Total Member Added	Total Members Dropped	Gain/ Loss Members
2009-2010	1	-1	0	89	24	2	5	120	-64	56
2010-2011	1	-1	0	51	20	2	10	83	-108	-25
2011-2012	0	0	0	62	0	2	6	70	-77	-7
2012-2013	0	0	0	25	1	1	1	28	-72	-44
2013-2014	1	-2	-1	45	24	2	3	74	-100	-26
Average	1	-1	0	54	14	2	5	75	-84	-9









MBR0065 Page 1 of 1 9/2/2014 12:32:58PM